



Flexy Coin Purse



Step 1:

Doodle Figure 1 on a masking tape.




Step 2:

Fill it in!




Step 3:

Doodle and fill in Figure 2



Step 4:

Doodle Figure 3 each (It is best if it is doodled twice)



Step 5:


Combine all pieces together as follow. (Both the thinner strip and pocket are put together)



Step 6:

Add a flat layer on the strip





Fold the purse to make sure it can open and close easily

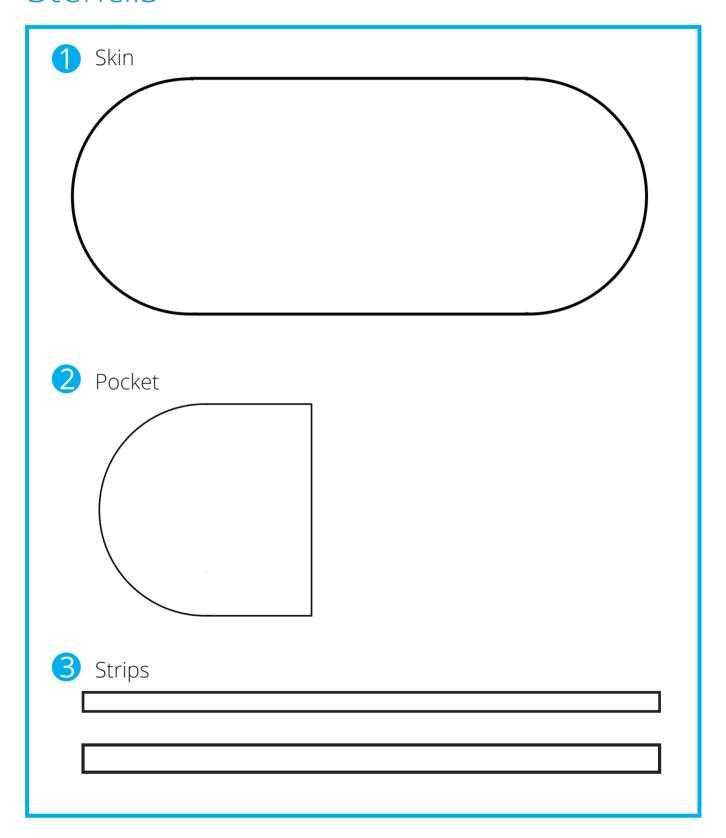


Step 8:

Decorate it!



Stencils





Final

